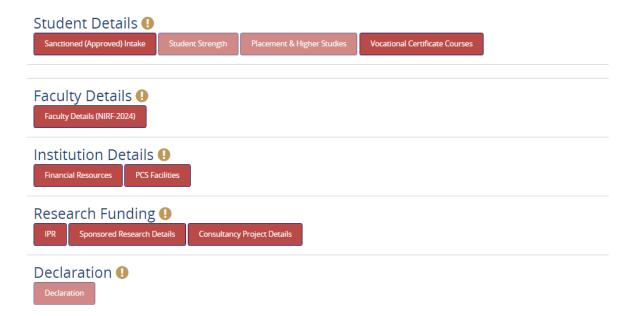
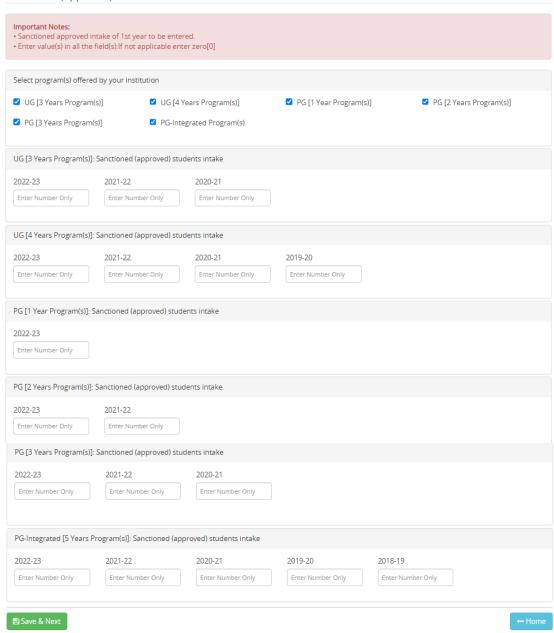
NIRF Screens of Skill Universities

Home Tab



Sanctioned (Approved) Intake

Sanctioned (Approved) Intake



Total Actual Student Strength

Total Actual Student Strength (Program(s) Offered by Your Institution)

mportant Notes: Include all programs of all years in the Enter value(s) in all the field(s):If not a					
UG [3 Years Program(s)] : All Students s	studying in 1st	year, 2nd year and 3rd yea	ar.		Total Intake:20
No. of Male Students	No. of Fema	le Students	No. of Other Students		Total Students
					0
Vithin State (Including male, female an	d other)	Outside State (Including	male, female and other)	Outside Co	ountry (Including male, female and
				other)	
Economically Backward (Including male and other)	e, female	Socially Challenged (SC+female and other)	ST+OBC Including male,		
No. of students receiving full tuition ee reimbursement from the State and Central Government	No. of stude fee reimburs from Institut		No. of students receiving fee reimbursement from the Private Bodies	full tuition	No. of students who are not receiving full tuition fee reimbursement
JG [4 Years Program(s)]: All Students s	tudying in 1st y	ear, 2nd year, 3rd year an	d 4th year.		Total Intake:4
lo. of Male Students	No. of Fema	le Students	No. of Other Students		Total Students
					0
Vithin State (Including male, female an	d other)	Outside State (Including	male, female and other)	Outside Co other)	ountry (Including male, female and
conomically Backward (Including male nd other)	e, female	Socially Challenged (SC+ female and other)	ST+OBC Including male,		
No. of students receiving full tuition ee reimbursement from the State and Central Government	No. of stude fee reimbur from Institut		No. of students receiving fee reimbursement from the Private Bodies	full tuition	No. of students who are not receiving full tuition fee reimbursement
PG [1 Year Program(s)]: All Students stu	idving during t	ne veer			Total Intake:
lo. of Male Students	No. of Fema	le Students	No. of Other Students		Total Students
Vithin State (Including male, female an			male, female and other)		ountry (Including male, female and
conomically Backward (Including male and other)		Socially Challenged (SC+ female and other)	ST+OBC Including male, No. of students receiving	full tuition	No. of students who are not
ee reimbursement from the State ind Central Government	fee reimbur from Institut	sement	fee reimbursement from the Private Bodies		receiving full tuition fee reimbursement
25.52.4.15.4.15.4.1		12.1			T. 11.1
PG [2 Years Program(s)] : All Students s					Total Intake:2
No. of Male Students	No. of Fema	le Students	No. of Other Students		Total Students
Within State (Including male, female an	nd other)	Outside State (Including	male, female and other)	Outside Co	ountry (Including male, female and
Economically Backward (Including male and other)	e, female	Socially Challenged (SC+ female and other)	ST+OBC Including male,		
No. of students receiving full tuition fee reimbursement from the State and Central Government	No. of stude fee reimbur from Institu		No. of students receiving fee reimbursement from the Private Bodies	full tuition	No. of students who are not receiving full tuition fee reimbursement
PG [3 Years Program(s)] : All Students s	studying in 1st	year, 2nd year and 3rd yea	ar.		Total Intake:
No. of Male Students	No. of Fema	le Students	No. of Other Students		Total Students
Within State (Including male, female an	nd other)	Outside State (Including	male, female and other)	Outside Co	ountry (Including male, female and
Economically Backward (Including male and other)	e, female	Socially Challenged (SC+ female and other)	ST+OBC Including male,		
No. of students receiving full tuition ee reimbursement from the State and Central Government	No. of stude fee reimbur from Institu		No. of students receiving fee reimbursement from the Private Bodies	full tuition	No. of students who are not receiving full tuition fee reimbursement

lo. of Male Students	No. of Female St	udents	No. of Other Students		Total Students
					0
ithin State (Including male, female a	nd other) Ou	tside State (Including	male, female and other)	Outside Cou other)	ntry (Including male, female and
conomically Backward (Including mal nd other)		cially Challenged (SC+: nale and other)	ST+OBC Including male,		

Save & Next

← Home

Placement & Higher Studies

ement	& Higher	Studies								
ogram(s) o	offered by your	institution are	as follows (A	s per your se	election in sanc	ioned (approved	l) intake)			
 To calcul of salaries two middl For exan the placed For more 	Salary per annu late median sal s of placed grad e values. nple, if 100 stud i graduates for e clarity, please	duates, the med	raduates, ari dian is the m ed, arrange year. nitions availa	iddle value. I all 100 stude able on home	f there is an eve ents' salaries fro	n number of sal	aries of place	d graduates, the	ue. If there is an omedian is the avoing. This is the median is the med	erage of the
3 Year P	rogram(s)]: Pla	cement & high	er studies fo	r previous 3	years					
Academic 'ear	No. of first year students intake in the year	No. of first year students admitted in the year	Academic Year	No. of students admitted through Lateral	Academic Year	No. of students graduating in minimum stipulated	No. of students placed	Median salary of placed graduates per annum (Amount in	Median salary of placed graduates per annum (Amount in	No. of students selected for Higher Studies
018-19			2019-20	entry	2020-21	time		Rs.)	Words)	
019-20			2020-21		2021-22				In Words	
:020-21	9		2021-22		2022-23				In Words	
JG [4 Year	Program(s)]: P	lacement & hig	her studies f	or previous 3	3 years					
Academic Year	: No. of first year students intake in the year	No. of first year students admitted in the year	Academic Year	No. of students admitted through Lateral entry	Academic Year	No. of students graduating in minimum stipulated time	No. of students placed	Median salary of placed graduates per annum (Amount in Rs.)	of placed	No. of students selected for Higher Studies
2017-18			2018-19	Chay	2020-21	dire		10.7	In Words	
2018-19			2019-20		2021-22				In Words	
2019-20	10		2020-21		2022-23				In Words	
Academic Year	: No. of first year stude intake in th year	nts student	s Ye d in the	ar gr m st	io. of students raduating in ninimum tipulated time	No. of students placed	Median sala placed grad per annum (Amount in	luates place per a	d graduates	No. of students selected for Higher Studie
2020-21				20-21				In We	ords	
2021-22				21-22				In We	ords	
2022-23	10							In We	ords	
PG [2 Year	Program(s)]: P	lacement & hig	her studies f	or previous 3	3 years					
Academi Year	c No. of firs year stude intake in t year	ents student		ear g	lo. of students raduating in ninimum tipulated time	No. of students placed	Median sala placed grad per annum (Amount in	luates place per ai	d graduates s	No. of tudents elected for ligher Studie
2019-20			20)20-21				In Wo		
2020-21			20)21-22				In Wo	ords	
2021-22	10		20)22-23				In Wo	ords	
DC 13 Vasi	r Program(e)]- I	Placement & hig	ther studies	for previous	3 vaare					
rd (5 fear	i Frogram(s)j. i	-lacement ox mg	grier studies i	ioi previous.	o years					
Academ Year	ic No. of firs year students intake in the year	No. of first year students admitted ir the year	Year	students admitted through Lateral		No. of students graduating in minimum stipulated time	No. of students placed	Median salar of placed graduates pe annum (Amount in Rs.)	of placed	students
2018-19			2019-20	entry	2020-21	cirrie		10:)	In Words	
2019-20			2020-21		2021-22				In Words	
2020-21	10		2021-22		2022-23				In Words	
PG Integr	ated [5 Vears P	rogram(e)}- Plac	coment & big	hor studios f	or previous 3 ye	are				
. G-integra	uceu (o rears P	rogramijs/J: Plāt	ement & nig	, er studies f	or previous 5 ye	u. 3				
Academ Year	ic No. of first year stud intake in t year	ents studen		ear g	No. of students graduating in minimum stipulated time	No. of students placed	Median sal placed grad per annum (Amount in	duates place per a	d graduates nnum	No. of students selected for Higher Studie
	year stud intake in t year	ents studen the admitte	ts Y ed in the	ear g	graduating in minimum	students	placed grad	duates place per a	d graduates nnum ount in Words)	students selected for
Year	year stud intake in year	ents studen the admitte	ts Y ed in the	ear g	graduating in minimum	students	placed grad	duates place per a Rs.) (Amo	ed graduates nnum nunt in Words)	students

Vocational Certificate Courses

Vocational Certificate Courses

Important Notes:

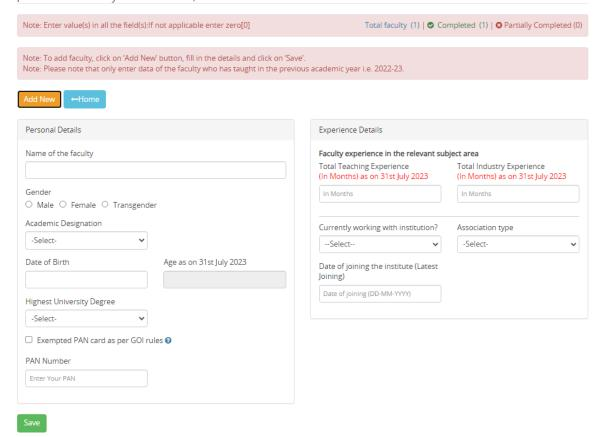
- Include all vocational certificate programs being run in academic year 2022-23 Median Salary per annum should be entered.

 To calculate median salary of placed graduates, arrange the salaries of placed graduates in order from smallest to largest value. If there is an odd number of salaries of placed graduates, the median is the middle value. If there is an even number of salaries of placed graduates, the median is the average of the
- For example, if 100 students were placed, arrange all 100 students' salaries from smallest to largest and find the middle value. This is the median salary of the placed graduates for the respective year.
 For more clarity, please read data definitions available on home page.
 Enter value(s) in all the field(s):If not applicable enter zero[0]

Academic Year	Total Approved/Sanctioned Intake in Vocational Certificate Programs	Total no. of students admitted in Vocational Certificate Programs	Total no. of students graduating in minimum stipulated time from Vocational Certificate Programs	Total no. of student s placed	Median salary of placed graduate s per annum (Amount in Rs.)	Median salary of placed graduates per annum (Amount in Words)	Total no. of students selected for Higher Studies	Total no. of students opting for Entrepreneurship
2020-21						In Words		
2021-22						In Words		
2022-23						In Words		

Faculty Details

Faculty Details (India Rankings 2024)(Please enter the details of faculty who has worked with institution in the previous academic year i.e. 2022-23)



Financial Resources

Financial Resources: Utilized Amount for the Capital & Operational Expenditure in previous 3 years

Note:Enter value(s) in all the field(s):If not applicable enter zero[0]

Annual Capital Expenditure (Excluding expenditure on construction of new buildings)

Financial Year		2022-23	2021-22	2020-21	
		Utilized Amount	Utilized Amount	Utilized Amount	
Library	Amount in Rupees				
	Amount in Words	In words	In words	In words	
New Equipment for Laboratories	Amount in Rupees				
	Amount in Words	In words	In words	In words	
Other expenditure on creation of Capital Assets	Amount in Rupees				
(excluding expenditure on Land and Building)	Amount in Words	In words	In words	In words	

Annual Operational Expenditure

Financial Year		2022-23	2021-22	2020-21
		Utilized Amount	Utilized Amount	Utilized Amount
Salaries (Teaching and Non Teaching staff)	Amount in Rupees			
	Amount in Words	In words	In words	In words
Infrastructure or consumables and other running expenditures (excluding maintenance of hostels and allied	Amount in Rupees			
	Amount in Words	In words	In words	In words
Seminars / Conferences / Workshops etc.	Amount in Rupees			
	Amount in Words	In words	In words	In words

Save & Next

←Home

PCS Facilities

PCS Facilities

Please do not include under constructio	n Lifts/Ramps/Toilets.	
Facilities for Physically Challenged Studen	ts	
Do your institution buildings have Lifts	'Ramps?	
 Yes, more than 80% of the building 	Yes, more than 60% of the buildings	\bigcirc Yes, more than 40% of the buildings
O Yes, less than 40% of the buildings	O Not available	
Do your institution have provision for v Yes	walking aids, includingwheelchairs and transportation from O No	one building to another for handicapped students?
3. Do your institution buildings have spec	ially designed toilets for handicapped students?	
Yes, more than 80% of the building	S Yes, more than 60% of the buildings	\bigcirc Yes, more than 40% of the buildings
O Yes, less than 40% of the buildings	Not available	

IPR

wnload Prescribed Format				
}				
alendar year	2022	2021	2020	
lo. of Patents Published				

Save & Next

←Home

Sponsored Research Details

Sponsored Research Details

Save & Next

- Important Notes:

 Please make sure that the amount mentioned in various years is actually the amount received during that year and not the sanctioned budget of the project.

 Fellowship / Scholarship amount received should not be included in research funding.

 Under process / consideration projects should not be included in the data provided.

 Self-funded (Institute / Society) funded projects should not be included.

 Enter value(s) in all the field(s):If not applicable enter zero[0]

 Sponsored Research & Consultancy projects from well known established companies are to be entered.

 Research funding coming from recognised government agencies/foundations and established companies should only be entered.

Sponsored Research Details			
Financial Year	2022-23	2021-22	2020-21
Total no. of Sponsored Projects			
Total no. of Funding Agencies			
Total Amount Received (Amount in Rupees)			
Amount Received in Words	In words	In words	In words

Consultancy Project Details

Consultancy Project Details

- Important Notes:

 Please make sure that the amount mentioned in various years is actually the amount received during that year and not the sanctioned budget of the project.

 Self- Sponsored Consultancy projects (Institute/ Society) should not be counted and entered.

 Enter value(s) in all the field(s):if not applicable enter zero[0]

 Sponsored Research & Consultancy projects from well known established companies are to be entered.

 Consultancy other than your institution should only be entered and consultancy of any sister institution shall not be entered.

Consultancy Project Details Financial Year 2021-22 Total no. of Consultancy Projects Total no. of Client Organizations Total Amount Received (Amount in Rupees) Amount Received in Words In words In words In words

Save & Next

Declaration

Important Notes: It is the responsibility of Nodal officer to ensure that data updated by NIRF team is correct. And if data updated by team is incorrect, nodal officer should send a mail before rankings are announced. No such complaints will be entertained after the release of ranks. | Student Details | Preview | | Faculty Details | Preview | | PCS Facilities | Preview | | Research Funding | Preview | | Declaration | | Terms and Conditions for Data Submission and Declaration |

Purpose

The objective of National Institutional Ranking Framework (NIRF) under MHRD, Government of India is to provide a platform for ranking of institutions across the country. The methodology draws from the overall recommendations and broad understanding arrived at by a Core Committee set up by MHRD to identify the broad parameters for ranking various universities and institutions. The parameters broadly cover "Teaching, Learning and Resources," "Research and Professional Practices," "Graduation Outcomes," "Outreach and Inclusivity," and "Perception".

Scope and Intent

As the Nodal Officer of the Institution desirous on participating in the ranking exercise, you assert that you are authorised by your institution to enter into a

☑ Agree & Preview